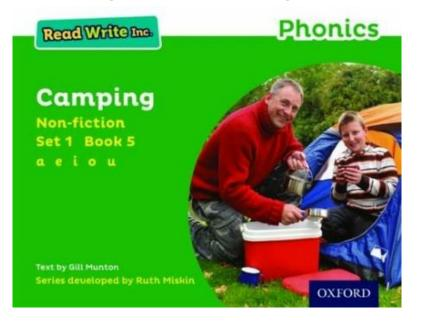
GREEN

Book for Monday 4th May – Friday 8th May












Daily Speed Sounds – Set 2

• Every day, watch the Set 2 speed sounds lesson available on Youtube

https://www.youtube.com/channel/UCo7fbLgY2oA cFClg9GdxtQ

• Set 2 lessons show at 10.00 am, from Monday to Friday. Each one is around ten minutes long and available for 24 hours.

Daily Speedy Green words



Scroll down on the Oxford Own RWI page, until you find Set 1 Speedy Green Words Powerpoint: Green Storybooks

https://home.oxfordowl.co.uk/reading/reading-schemes-oxford-levels/read-write-inc-phonics-guide/

Daily Reading Activities

	Reading Activity
	 Speed Sounds from the story book
Monday	Story Green words
	Red words
Tuesday	Introduction by parent
Tuesday	First read by child
Wednesday	Vocabulary check
weunesuay	Jump in
Thursday	Jump in
Thursday	Second read by child
Friday	Third read by child
rillay	Think about the story/Questions

• Find the book on the Oxford Owl eBook page. If not on the website, it will be scanned in on the next few slides.





Speed Sounds

Consonants Ask children to say the sounds.

f	l	m	n	r	s	٧	Z	sh	th	ng
ff	ll		nn		SS	ve	ZZ			nk
							s			

b	С	d	g	h	j	р	qu	t	w	х	y	ch
bb	k		99			PP		tt	wh			tch
	ck									THE		

Each box contains one sound but sametimes more than one grapheme. Focus graphemes for this story are **circled**.



Vowels Ask children to say the sounds in and out of order.

а	е	i	0	u
at	hen	In	on	шр

ay	ee	igh	ow	00
day	see	high	blow	200

Story Green Words Ask children to read the and then say the word.



Ask children to read the words first in Fred Talk and then say the word.

van trip tent lamp cup lunch rod grass egg drank pop pond match fun

Ask children to say the syllables and then read the whole word.

pasta salad plastic

Ask children to read the root first and then the whole word with the suffix.

camp → camping blanket → blankets

pan → pans dish → dishes fish → fishing

twig → twigs





Vocabulary Check

Discuss the meaning (as used in the non-fiction text) after the children have read the word.

	definition
plastic	a hard, man-made material
match	a small, thin piece of wood with one end that makes fire
supper	an evening meal





Red Words

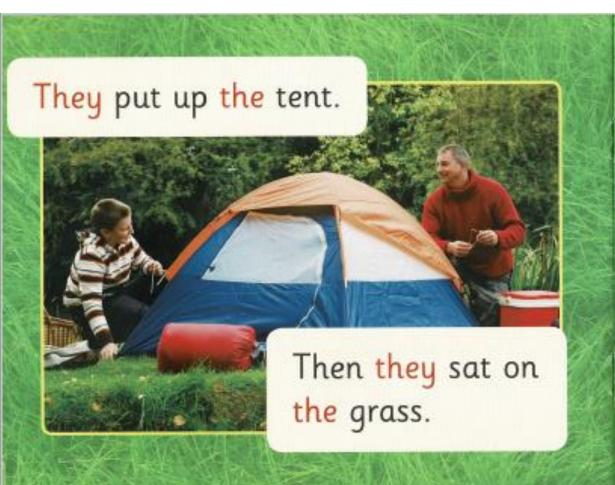
Ask children to practise reading the words across the rows, down the columns and in and out of order clearly and quickly.


they	the	of
to	supper*	for*
what	ball	all
your	like	go


^{*} Red Word in this book only


















Questions to talk about

Ask children to TTYP for each question using Fastest linger' (FF) or Hove a think' (HaT).

p.10 (FF) What did Ed and Dad bring to cook food in?

p.13 (FF) What did they have for lunch?

p.15 (FF) What did Dad use to make a fire?

p.16 (FF) What time did they go to bed?

(HaT) What do you think Ed enjoyed most?


Hold a Sentence - Wednesday



The bus is big and red.

Check

capital letter T



• Hide the sentence so your child doesn't copy it! Remind them of the items in the check list.

Hold a Sentence - Friday



The van is quick.

Check

capital letter T



• Hide the sentence so your child doesn't copy it! Remind them of the items in the check list.